

Syllables PA. 017

Feed the Animals



Objective

The student will segment syllables in words.



Materials

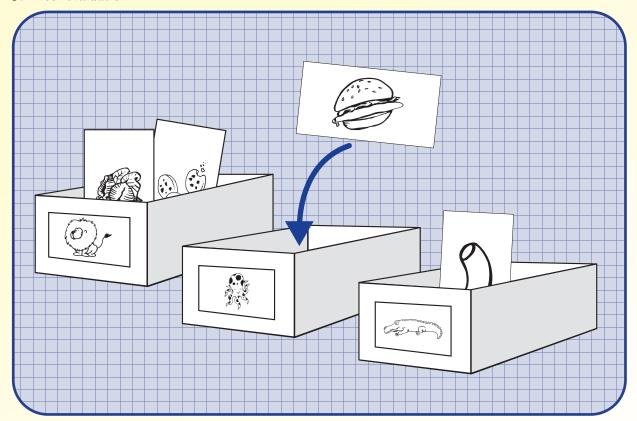
- ► Animal picture header cards
- ► Three shoeboxes or containers Attach each animal picture header card to a shoebox.
- ► Two-to-four syllable picture cards



Activity

Students count the syllables in words and place cards in corresponding boxes.

- 1. Place the shoeboxes left to right (i.e., lion, octopus, alligator) at the center. Place the two-tofour syllable picture cards face down in a stack.
- 2. Taking turns, students select the top card, name the picture, and clap the syllables.
- 3. "Feed" the picture card to the "hungry animal" with the same number of syllables (e.g., place the picture of the hamburger in the octopus box).
- 4. Continue until all picture cards are fed to the animals.
- 5. Peer evaluation






Extensions and Adaptations


► Make and use other two-to-four syllable picture cards.

PA. 017 Feed the Animals



animal picture header cards

Feed the Animals PA. 017



syllable picture cards: pretzel-2, candy-2, cookies-2, carrot-2, apple-2, lettuce-2

PA. 017 Feed the Animals

syllable picture cards:

banana-3, cereal-3, tomato-3, hamburger-3, lollipop-3, spaghetti-3

Feed the Animals PA. 017

syllable picture cards:

3

cauliflower-4, pepperoni-4, harmonica-4, motorcycle-4, watermelon-4, macaroni-4