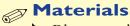
Rhyme

Matching Rhyme Time

Objective

The student will recognize rhyming words.




Rhyme and time picture cards Select target rhymes.

Activity

Students match rhyming picture cards.

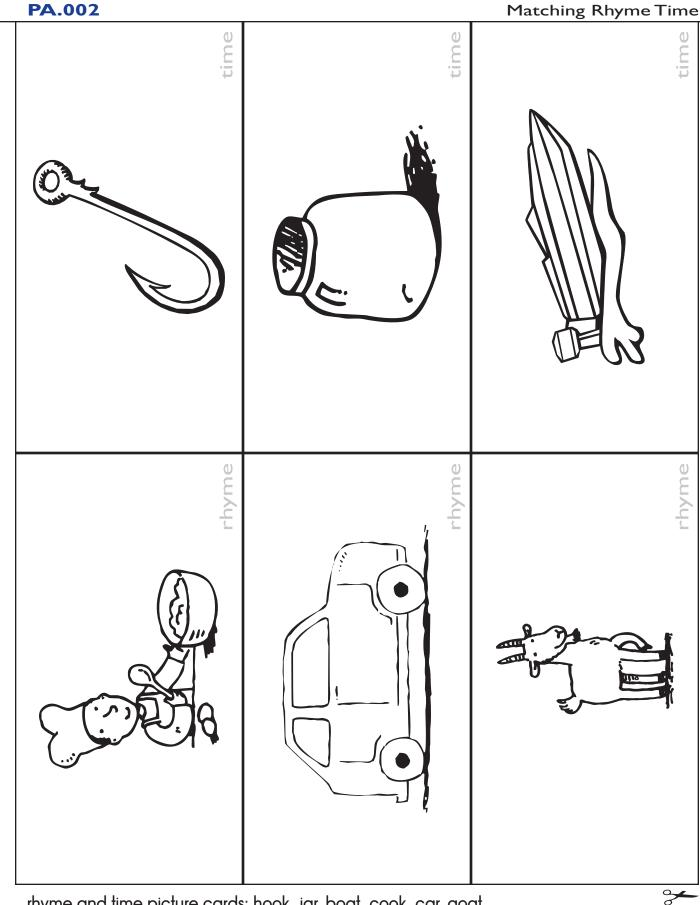
- 1. Separate and place the rhyme and time picture cards face down in two stacks on a flat surface.
- 2. Working in pairs, student one selectes the top card from each stack and names the pictures (e.g., "fox, box").
- 3. If a match is made, says "rhyme time" and keeps the pair. If a match is not made, returns the cards randomly to the appropriate stack and student two takes a turn.
- 4. Continue until all matches are made.
- 5. Peer evaluation



Extensions and Adaptations


- State a word or draw a picture that rhymes with the match.
- Match words with the same initial sound.


PA.002



rhyme and time picture cards: hook, jar, boat, cook, car, goat

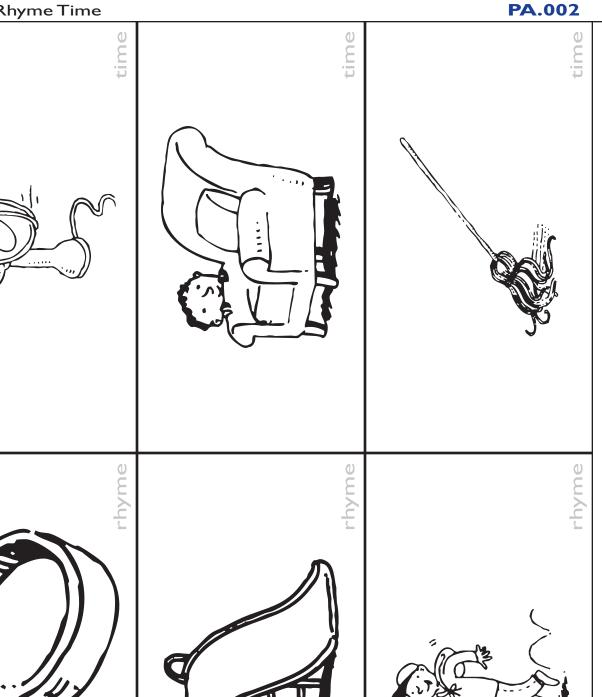
Matching Rhyme Time






rhyme and time picture cards: cake, chain, sun, snake, train, run

Matching Rhyme Time



rhyme and time picture cards: fan, hide, mop, pan, slide, hop


S



rhyme and time picture cards: stick, truck, rug, chick, duck, bug

Matching Rhyme Time

PA.002



rhyme and time picture cards: bee, whale, hat, tree, tail, cat