

Phoneme Matching

PA. 032

Final Sound Match-Up



Objective

The student will match final phonemes in words.



Materials

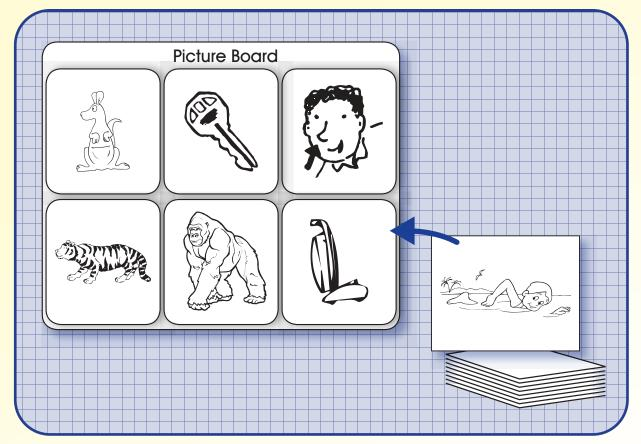
- ► Final sound picture boards
- Final sound picture cards



Activity

Students count the syllables in words and place cards in corresponding boxes.

- 1. Place final sound picture cards face down in a stack on a flat surface. Provide eachstudent with a different picture board.
- 2. Taking turns, students select the top card, name it, and say its final sound (e.g., "swim, /m/").
- 3. Find the picture on the board with the same final sound and name it (i.e., "vacuum, /m/"). Place the card on that picture.
- 4. Continue until all pictures are matched.
- 5. Peer evaluation






Extensions and Adaptations

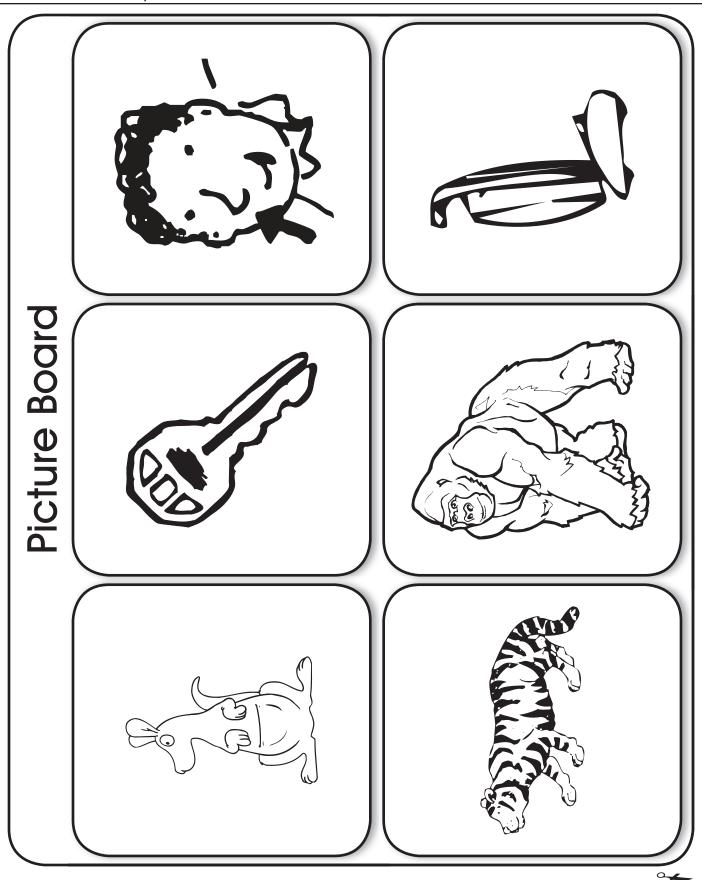
- Exchange picture boards and repeat activity.
- ► Make and use other target picture boards.
- ► Use objects with corresponding final sounds to match to pictures on boards.

PA. 032 Final Sound Match-Up



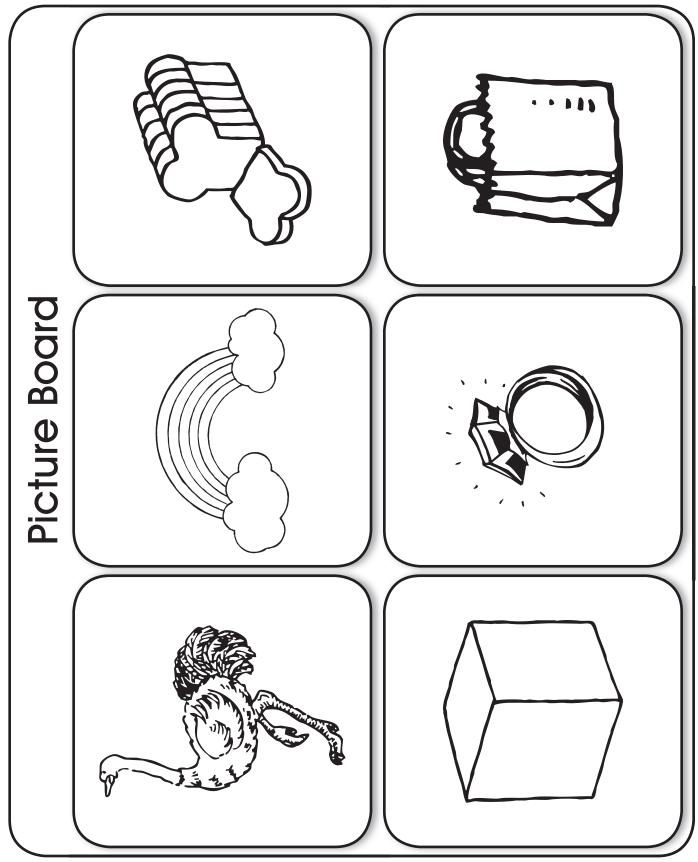
final sound picture board: eight, violin, bike, well, pie, soap

Final Sound Match-Up PA. 032



final sound picture board: kangaroo, key, nose, tiger, gorilla, vacuum


PA. 032 Final Sound Match-Up



final sound picture board: ostrich, rainbow, bread, cube, ring, bag


K-I Student Center Activities: Phonological Awareness

Final Sound Match-Up PA. 032



final sound picture board: stove, brush, car, tooth, wolf, octopus

PA. 032 Final Sound Match-Up




final sound picture cards:

3

©2005 The Florida Center for Reading Research and Florida Department of Education (Revised, 2021)

Final Sound Match-Up PA. 032



final sound picture cards:

watch, cub, card, radio, swing, log, cave, fish, star, bath, elf, kiss

PA. 032 Final Sound Match-Up

