

PA. 025 Phoneme Matching

One Card Out



Objective

The student will match initial phonemes in words.



Materials


- ► Initial sound picture cards Make two copies for a total of 12 cards.
- ▶ © cards
- Pocket Chart



Activity

Students determine which words have the same initial sound and place a O card over the picture that does not.

- 1. Place initial sound picture cards with the same numbers in separate rows on the pocket chart. Place the O cards face up in a stack.
- 2. Taking turns, students name the pictures in a given row and say each initial sound (e.g., "house /h/, helicopter /h/, zebra /z/").
- 3. Place the O card over the picture that does not have the same initial sound as the other two cards (i.e., zebra).
- 4. Continue until one picture on each row is covered by a \circ card.
- 5. Peer evaluation






Extensions and Adaptations

Make up own words that have the same initial, medial, or final sound.


One Card out PA. 025



initial sound picture cards: house, zebra, helicopter, lion, goat, lizard




One Card Out PA. 025




K-I Student Center Activities: Phonological Awareness

One Card out PA. 025














initial sound picture cards: turkey, pencil, turtle, hand, ladder, lamp



One Card Out PA. 025



One Card out PA. 025

initial sound picture cards: violin, needle, nose, grapes, skateboard, grass

PA. 025 One Card Out

