# **Phonics**



#### **Variant Correspondences**

P. 05

#### **R-Controlled Spin**



### **Objective**

The student will identify variant correspondences in words.



#### Materials

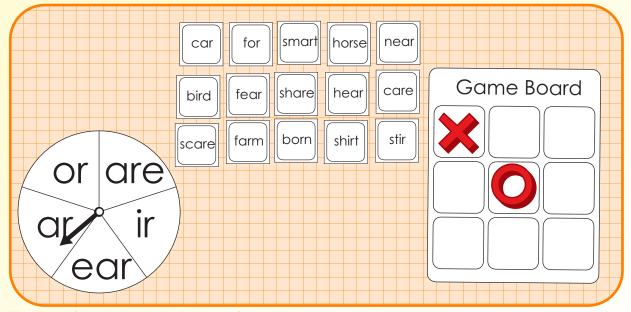
- ▶ Game board
- ► R-controlled vowel spinner Copy spinner on card stock and cut.
- ▶ Brad Attach arrow to the spinner with the brad.
- ▶ R-controlled vowel word cards
- ► Game pieces (e.g., two different colored counters or "x" and "o" shapes)



## **Activity**

#### Students practice reading words with r-controlled vowels while playing a tic-tac-toe type game.

- 1. Place the spinner and game board on a flat surface. Spread the word cards face up in rows. Provide each student with different game pieces.
- 2. Taking turns, students spin the spinnner and say the sound of the r-controlled vowel on which it lands (e.g., "/ar/").
- 3. Select and orally read a word that contains the corresponding vowel sound (e.g., "car").
- 4. If correct, place a game piece on the game board. If incorrect, no game piece is placed.
- 5. Put card back in its original position.
- 6. Continue until one student gets tic-tac-toe or until all spaces are covered.
- 7. Peer evaluation

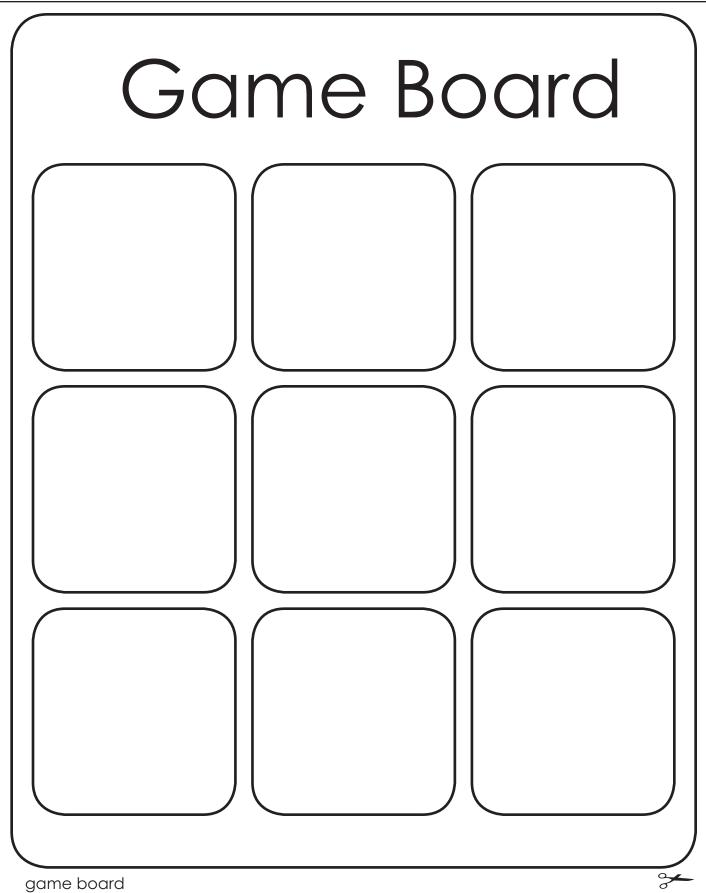




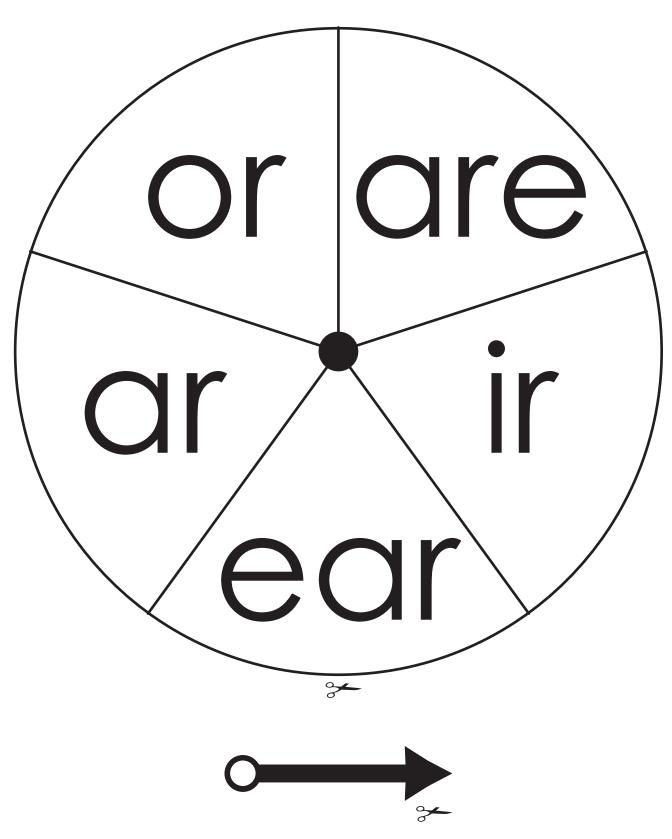
# **Extensions and Adaptations**

- ▶ Place cards face up in each square on the game board and turn over as their sound appears on the spinner.
- Make spinners with other variant correspondences

P. 05 | R-Controlled Spin

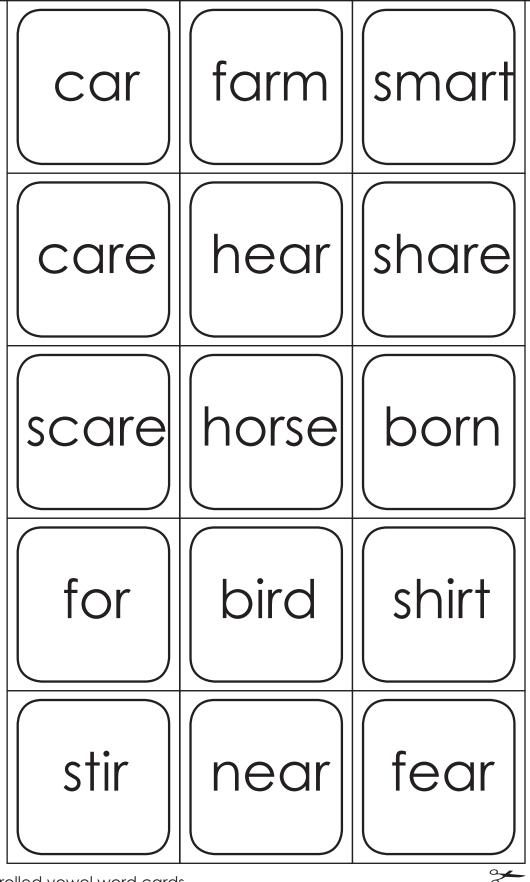


R-Controlled Spin P. 05 I



r-controlled vowel spinner

P. 05 I R-Controlled Spin



r-controlled vowel word cards

R-Controlled Spin P. 05 I

