

Letter-Sound Correspondence

Medial Phoneme Spin



P. 023

Objective

The student will match medial phonemes to graphemes.

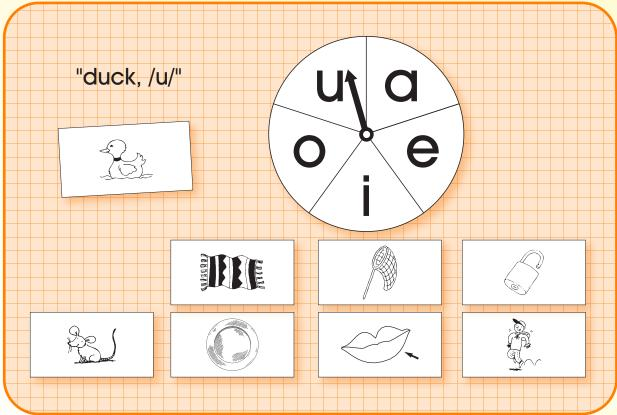


- Vowel spinner
 - Copy on card stock, laminate, and cut.
- Brad Attach arrow to the spinner with the brad.
- Medial sound picture cards

Activity

Students match letter cards to an alphabet border.

- 1. Place spinner at the center. Place picture cards face up in rows.
- 2. Taking turns, students spin the spinner, name the letter, and say its sound (e.g., "u, /u/").
- 3. Select picture card that has the same medial sound, name it, and say its medial sound (e.g., "duck, /u/"). If correct, keep the card. If not correct, return card to its original position.
- 4. Continue until all cards are used.
- 5. Peer evaluation



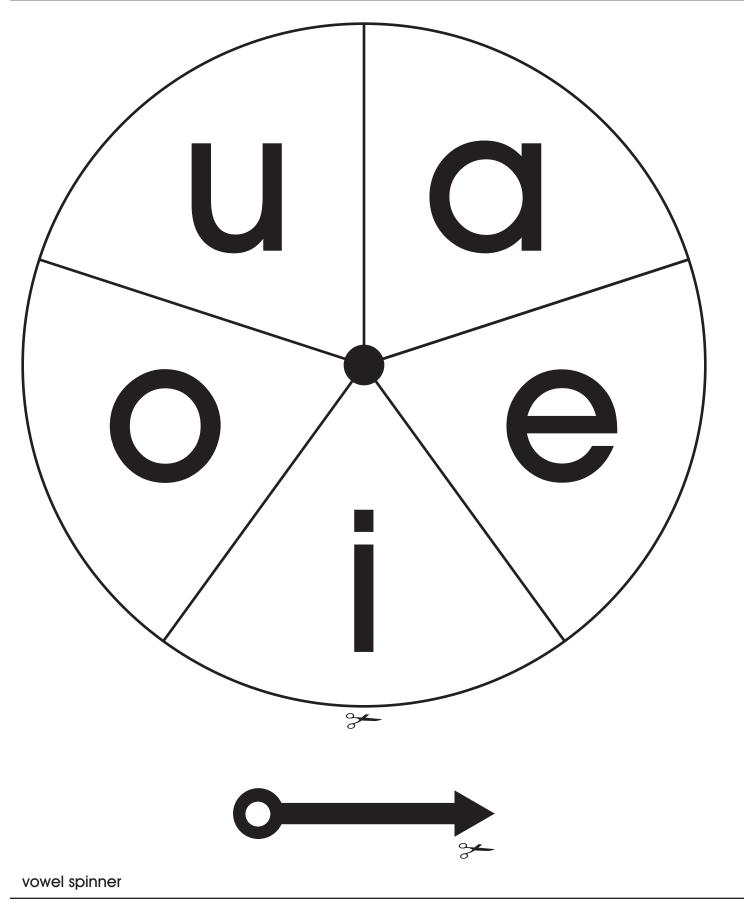
Extensions and Adaptations

- Make another spinner for use with initial or final sounds.
- ► Use long vowels as target letters.




Medial Phoneme Spin

P. 023







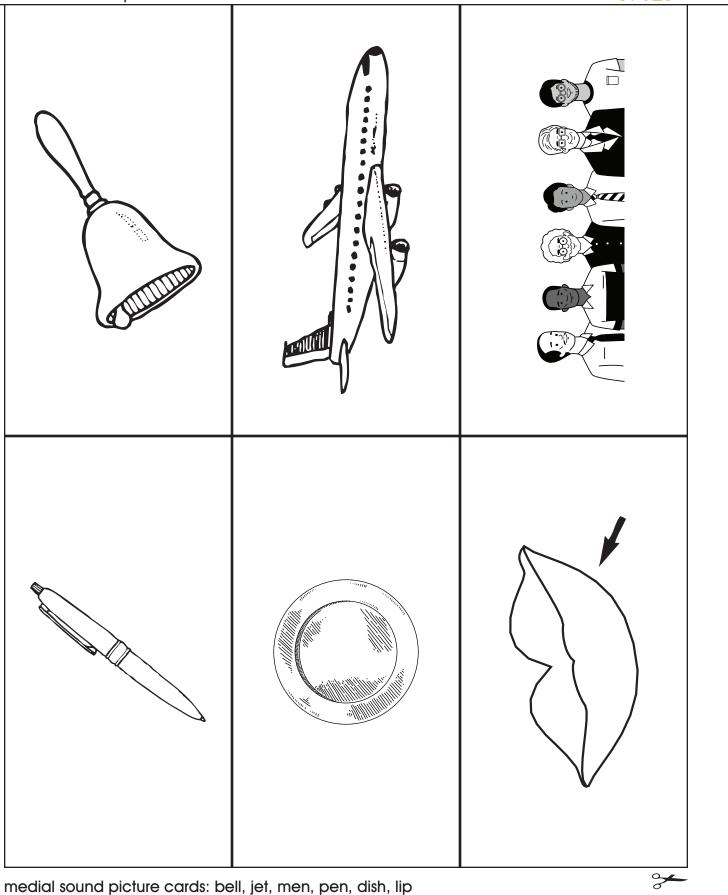
mediai bearia pierare earae. Eag, ran, nam

©2005 The Florida Center for Reading Research and Florida Department of Education (Revised, 2021)



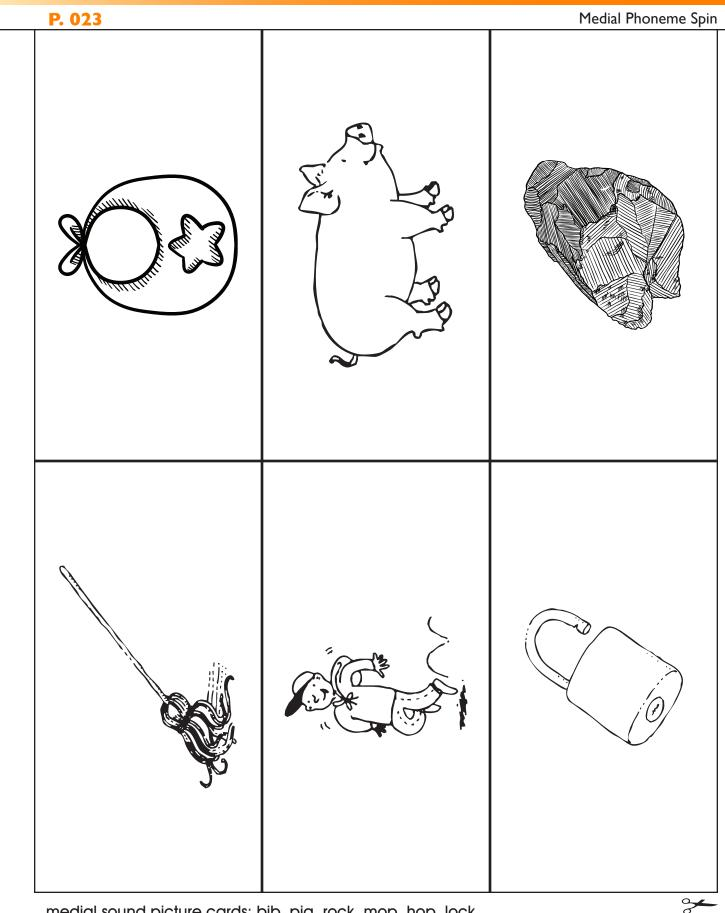
Medial Phoneme Spin

P. 023



©2005 The Florida Center for Reading Research and Florida Department of Education (Revised, 2021)

Phonics




medial sound picture cards: bib, pig, rock, mop, hop, lock

©2005 The Florida Center for Reading Research and Florida Department of Education (Revised, 2021)



Medial Phoneme Spin

P. 023



medial sound picture cards: fox, sun, duck, rug, tub, bus

