

High Frequency Words

Sandpaper Words



P. 041

Objective

The student will read high frequency words.

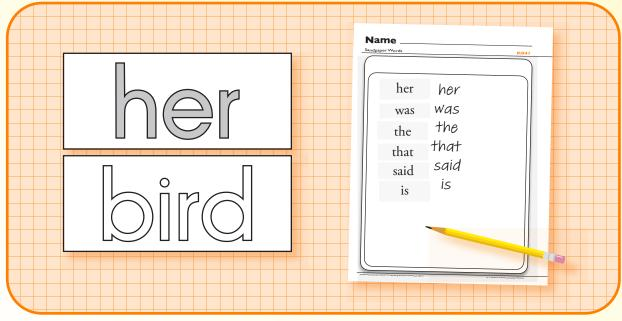


- Tactile word patterns Make word cards using sandpaper, corrugated cardboard, salt, rice, or textured fabric.
- Student sheet
- Print resources (e.g., magazines and catalogs)
 Review the print resources to ensure the information is appropriate for young children.
- Scissors
- ► Glue
- Pencil

Activity

Students sort words by rimes on a pocket chart.

- 1. Place the tactile words, print resources, scissors, and glue on a flat surface. Provide the student with a student sheet.
- 2. The student selects a tactile word and reads it. Says each letter while tracing it with "lead finger."
- 3. Writes the word on the student sheet.
- 4. Finds the target word in the print resource, cuts it out, and glues it beside the matching word on the student sheet.
- 5. Continues until all target words are found and glued on student sheet.
- 6. Teacher evaluation



Extensions and Adaptations

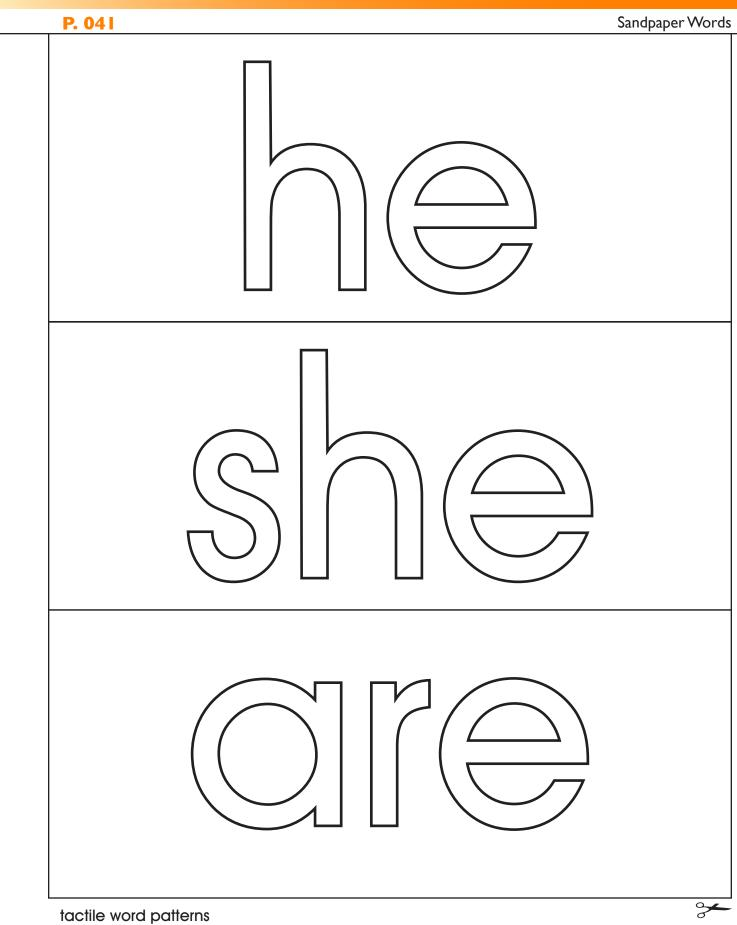
- Search for target words in the classroom.
- Practice spelling the words.
- Use other high frequency words.



Sandpaper Words **P. 04** 8

tactile word patterns

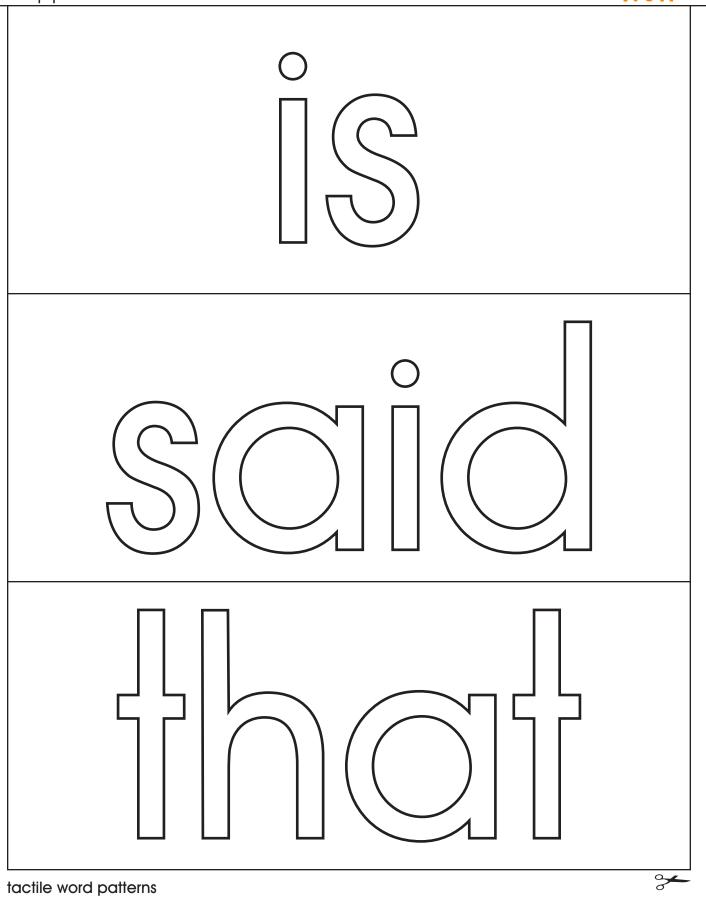






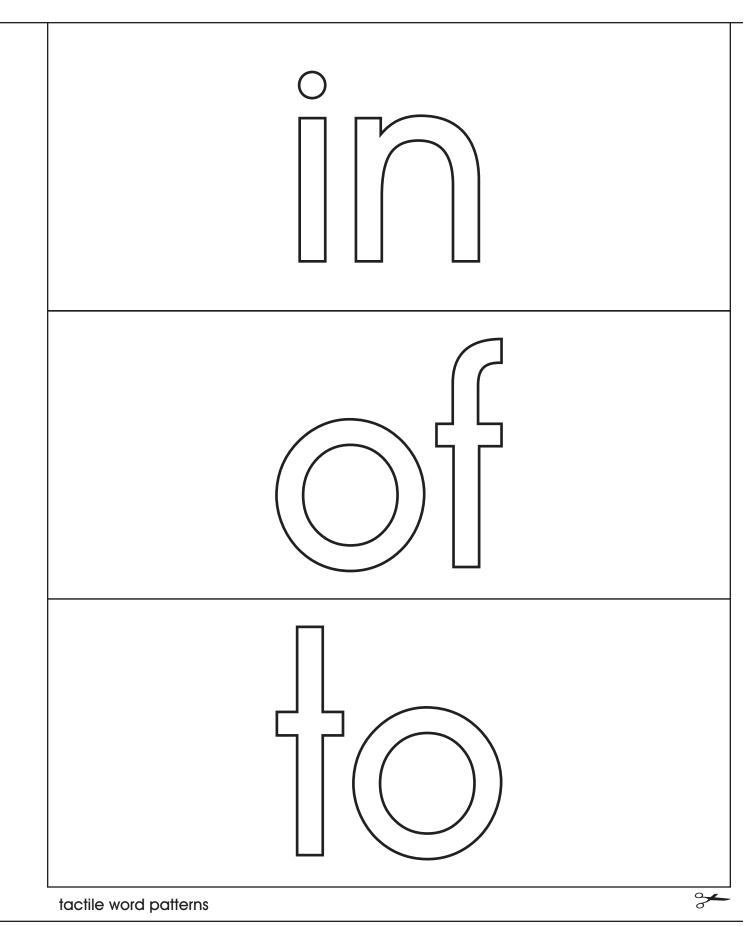
Sandpaper Words

P. 04



©2005 The Florida Center for Reading Research and Florida Department of Education (Revised, 2021)







P. 04

Sandpaper Words

Word Board
