

Comprehension

C. 016

Expository Text Structure

Expository Text Wheel



Objective

The student will identify main idea and supporting details in text.



Materials

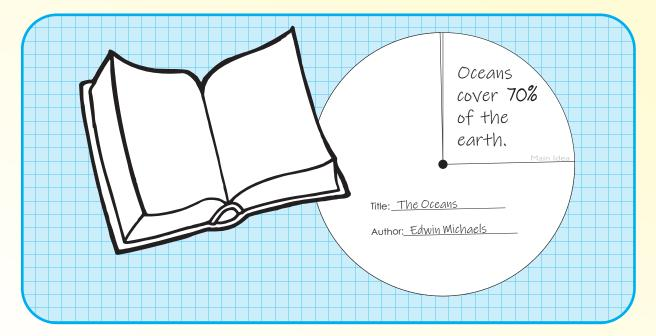
- ► Expository text Choose text within students' instructional-independent reading level range or teacher read-aloud.
- ► Student sheet
- ▶ Brad Attach wheels with brad.
- Crayons or markers
- ▶ Pencil



Activity

Students write or illustrate the main idea and three supporting details on a text wheel.

- 1. Place text and crayons on a flat surface. Provide the student with the text wheel.
- 2. The student reads the text or reviews the teacher read-aloud.
- 3. Writes the title and author on the front of the wheel.
- 4. Turns the wheel so that the main idea section is showing. Identifies and writes or illustrates the main idea.
- 5. Turns the wheel to one of the supporting detail sections. Identifies and writes or illustrates a supporting detail.
- 6. Continues until each section on wheel is complete.
- 7. Teacher evaluation

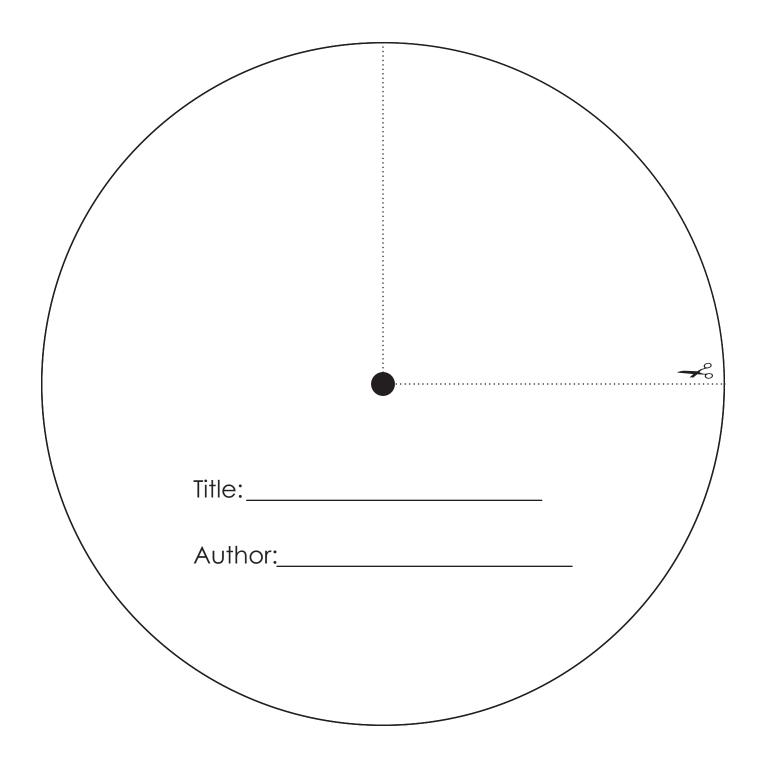




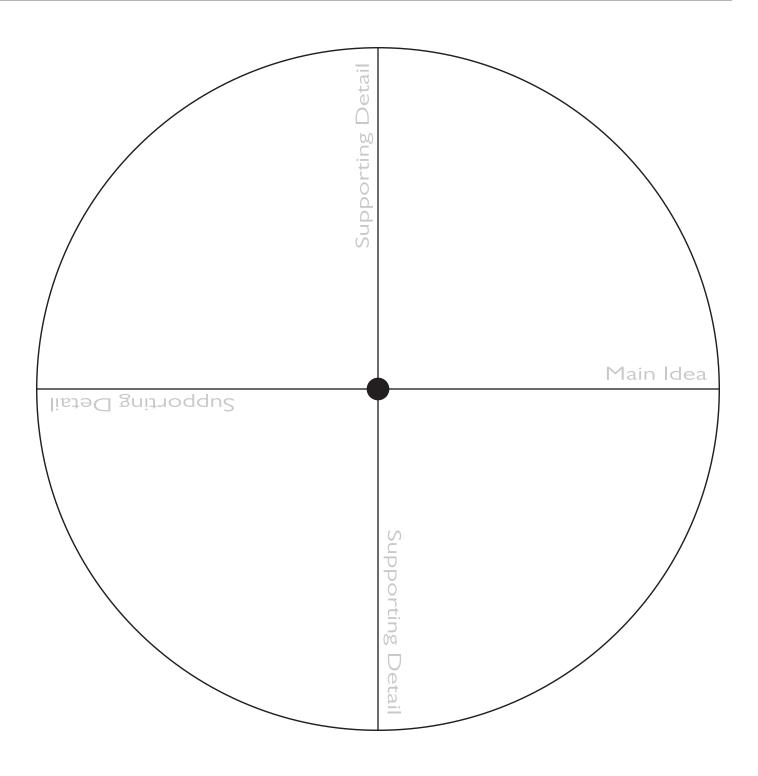
Extensions and Adaptations

Use another graphic organizer to record main idea and details.

C. 016



C. 016



Expository Text Wheel

C. 016

