Fluency

Word Parts

Pick-A-Part

Objective

The student will gain speed and accuracy in recognizing letter-sounds and word parts.

Materials

Letter-sound and word part cards

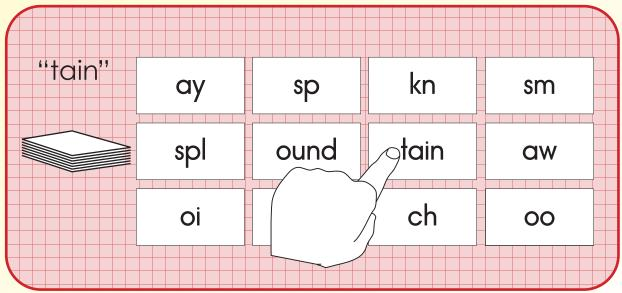
These cards consist of common consonant digraphs, vowel digraphs, diphthongs, initial blends, and a sampling of syllables.

Some letter combinations have more than one sound (e.g., oo as in foot, boot, floor; ea as in eat, head, break; ar as in car, dollar; ch as in chin, chorus, chivalry). It is suggested that students say only one sound per letter combination when doing this activity.

Activity

Students quickly identify letter-sounds and word parts in a card game.

- 1. Place letter-sound and word part cards in a stack face down at the center.
- 2. Working in pairs, students sit side-by-side and place up to 15 letter-sound and word part cards face up in rows.
- 3. Student one looks at the cards, says a sound or word part, and counts to five silently while student two quickly finds, points, and says the sound or word part.
- 4. If the word part is identified before the count of five, student two picks up the card. Student two replaces the card with a new letter-sound or word part card. If the letter-sound or word part card is not identified, student one points to the card and says another letter-sound or word part.
- 5. Reverse roles and continue until all cards have been identified.
- 6. Peer evaluation

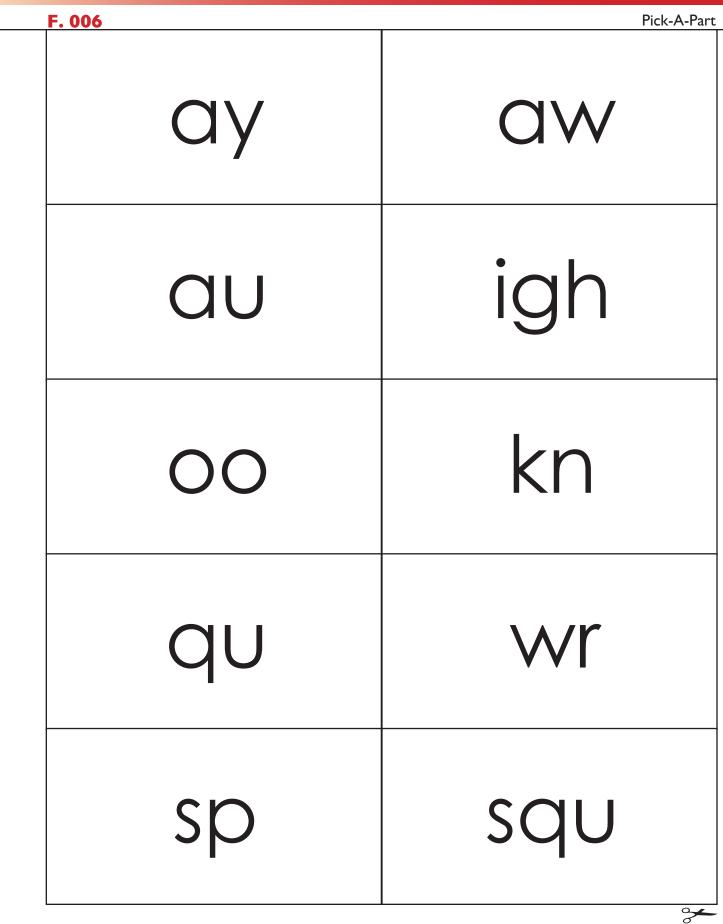


ST Extensions and Adaptations

- ▶ Use words, phrases, or short sentences.
- Use word part cards as flash cards.

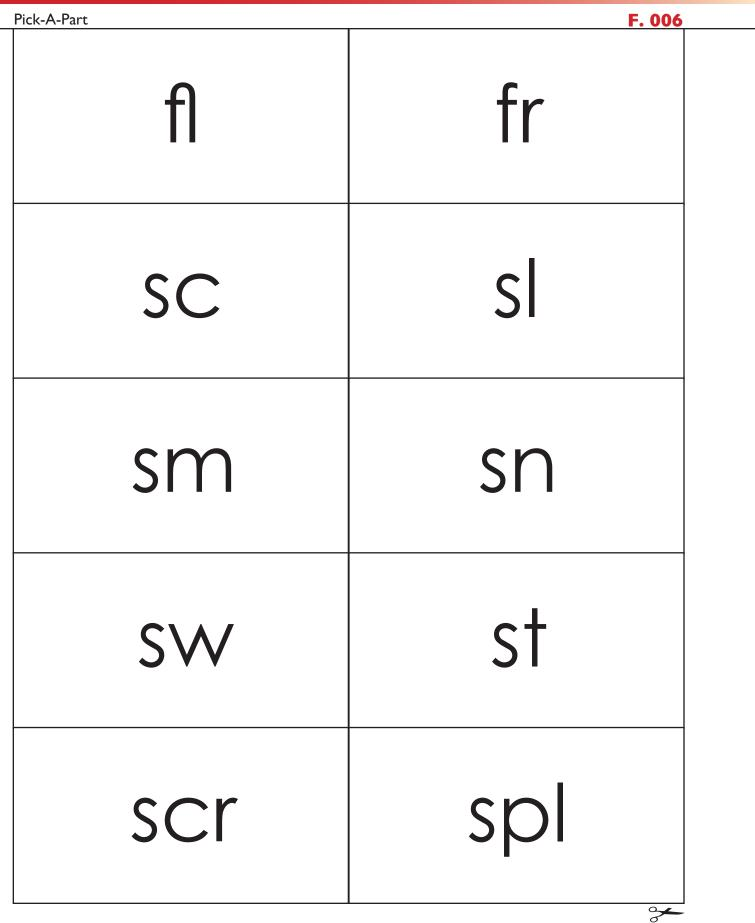
F. 006



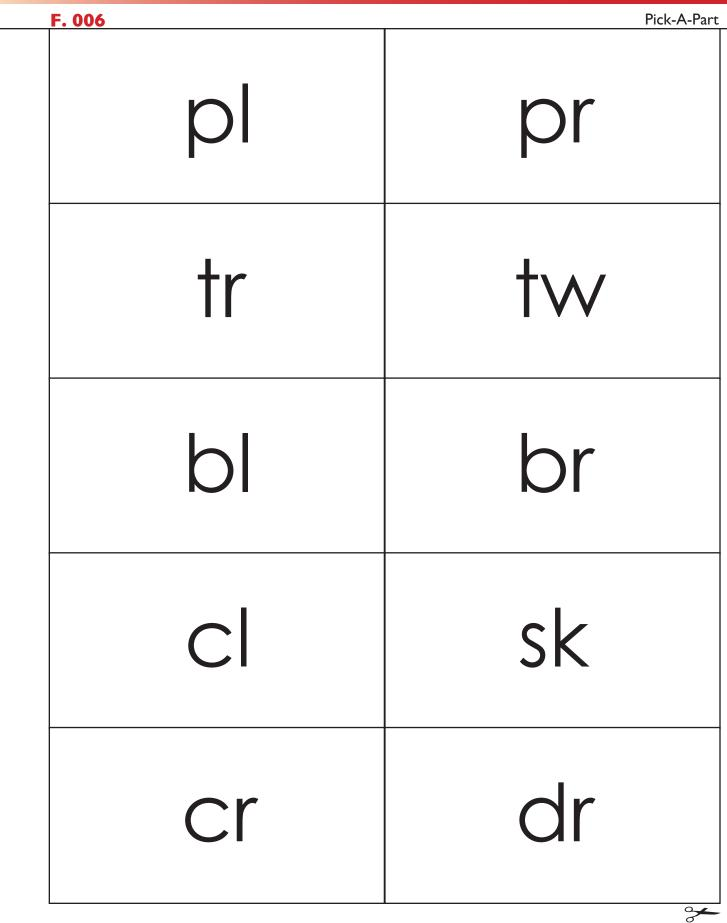


©2005 The Florida Center for Reading Research and Florida Department of Education (Revised, 2021)

Fluency

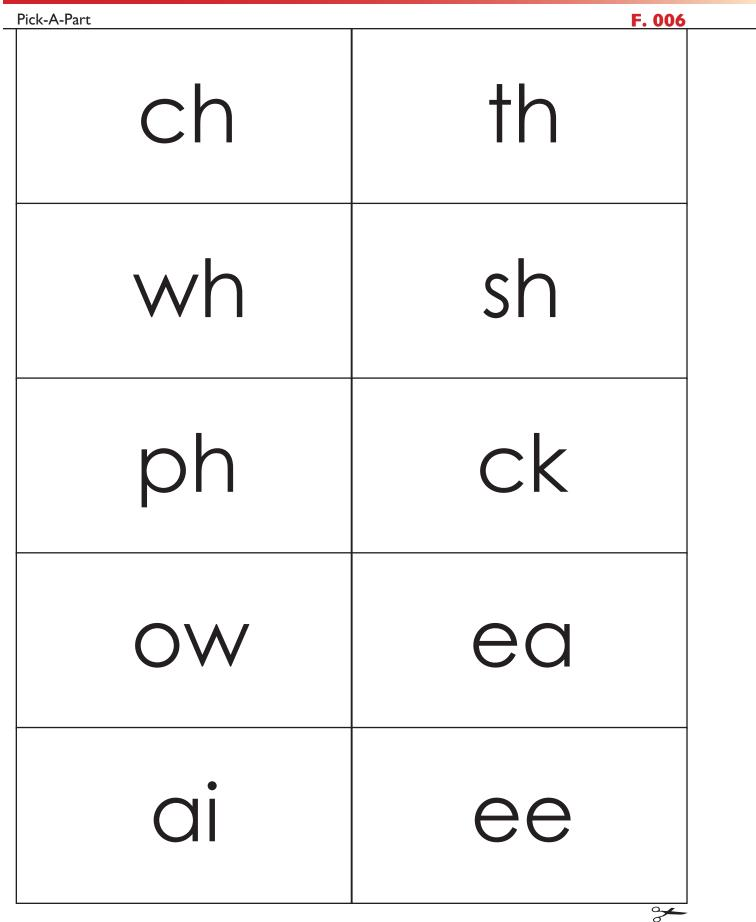




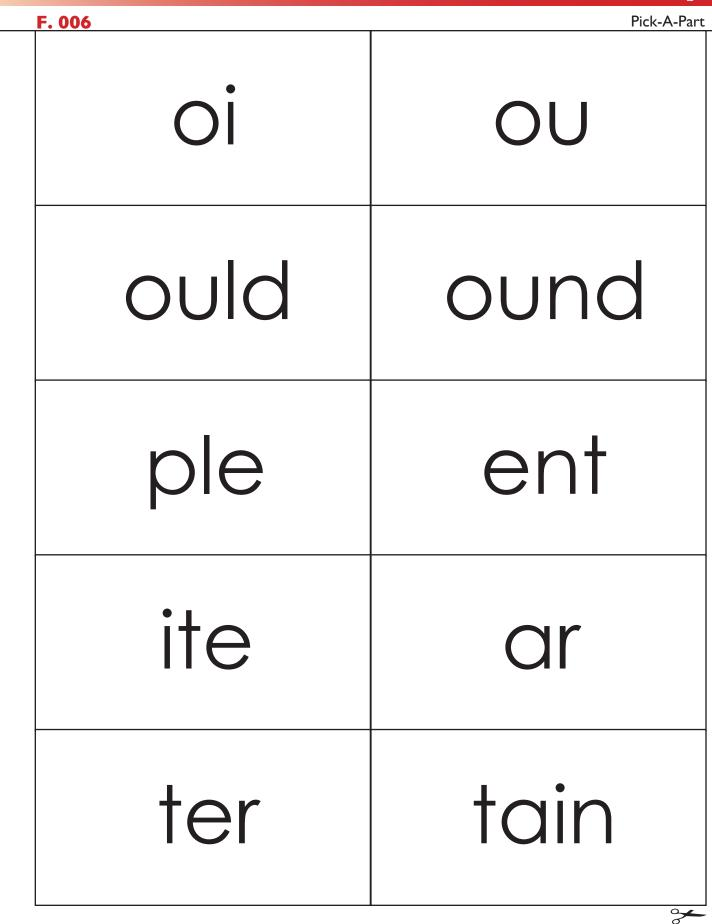


©2005 The Florida Center for Reading Research and Florida Department of Education (Revised, 2021)

Fluency







©2005 The Florida Center for Reading Research and Florida Department of Education (Revised, 2021)



