Vocabulary

Word Analysis V. 026

Alike and Different



Objective

The student will identify similarities and differences between the meanings of words.



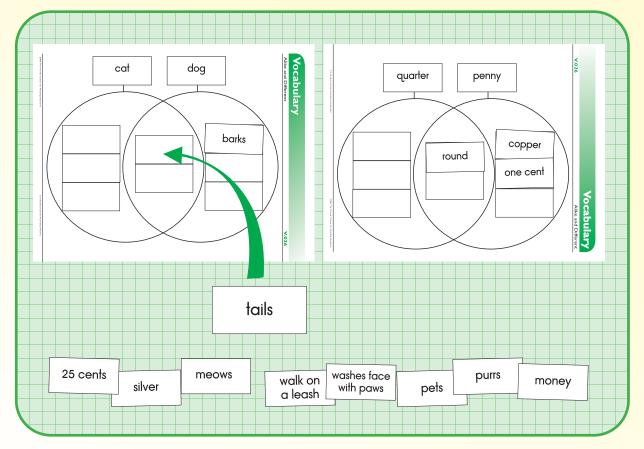
Materials

- Venn diagrams Copy and laminate.
- ► Attribute cards Write location of where the card should be placed on back of each card.



Students compare words using a Venn diagram.

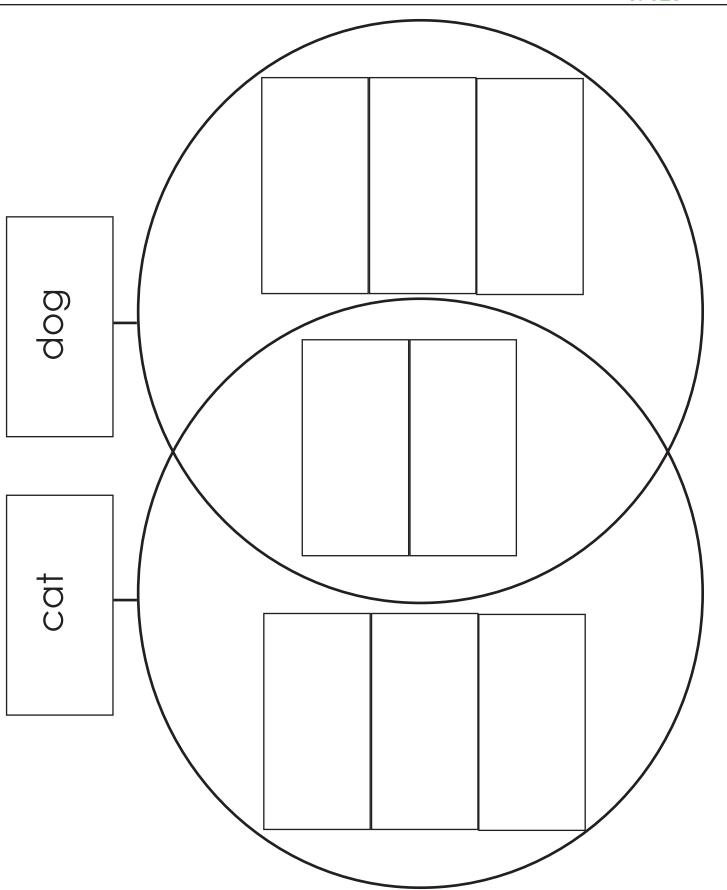
- 1. Place the Venn diagrams and attribute cards face up at the center.
- The student reads all the attribute cards.
- 3. Places shared attribute cards of each header in the overlapping area of the Venn diagram.
- 4. Places the unique attribute cards of each header in the corresponding circles.
- 5. Turns over cards to determine accuracy and re-sorts, if necessary.
- 6. Self-check



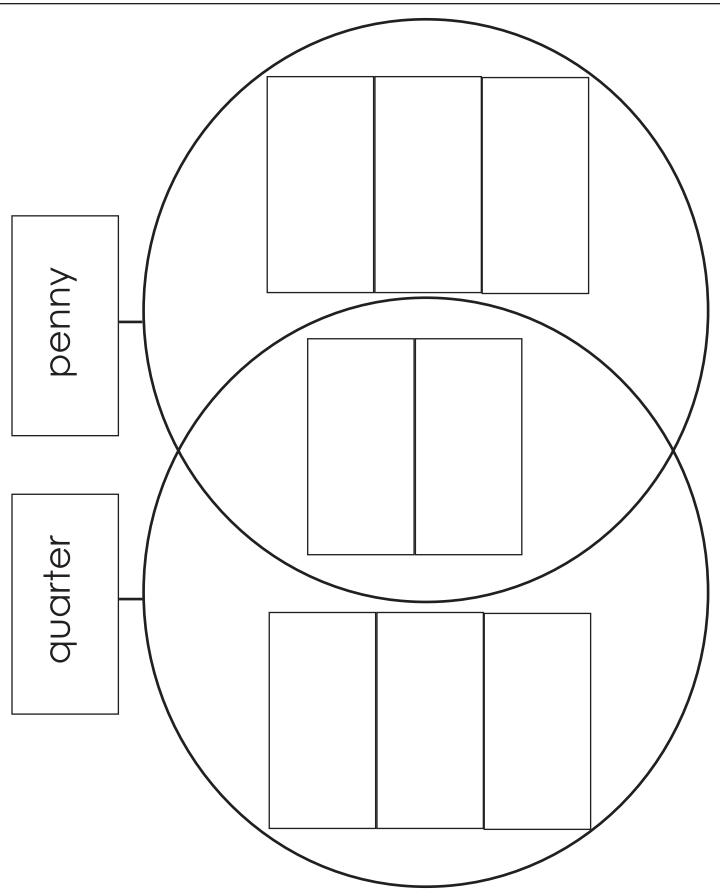
Extensions and Adaptations

- Record one of the completed Venn diagrams on a student sheet.
- Compare other target words and write attributes using student sheet.

Alike and Different V. 026



V. 026 Alike and Different



Vocabulary

Alike and Different V. 026

one cent	copper	Lincoln
25 cents	Washington	silver
money	round	meows
washes face with paws	bury bones	walk on a leash
purrs	barks	pets
tails		



V. 026 Alike and Different

