Phonics

Variant Correspondences

Word Stars

Objective

The student will identify variant correspondences in words.




- Magnetic board or cookie sheet
- Vowel-r combination work board Attach to the magnetic board.
- Magnetic letters
- Student sheet Provide multiple copies depending on the number of words made.
- Pencil

Activity

Students make vowel-r combination words using magnetic letters.

- 1. Place vowel-r combination work board and magnetic letters on magnetic board. Provide student with a student sheet.
- 2. The student selects magnetic letters to combine with vowel-r combinations to make new words (e.g., art, cart, far, march, star).
- 3. Records each new word as it is made in a star on the student sheet.
- 4. Continues until all vowel-r combinations are used and student sheet is complete.
- 5. Teacher evaluation

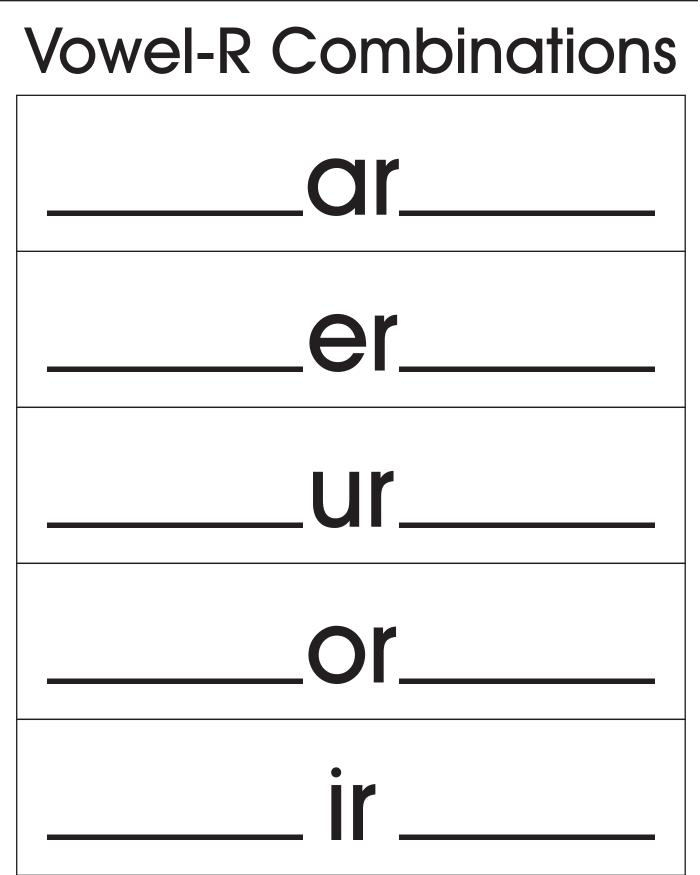


Extensions and Adaptations

• Cut stars apart and sort by vowel-r combinations.

P. 022






Name

Word Stars

P. 022



^{©2005} The Florida Center for Reading Research and Florida Department of Education (Revised, 2021)