Phonological Awareness



Phoneme Manipulating

PA. 023

Phoneme Swap



Objective

The student will manipulate phonemes in words.



Materials

- Phoneme substitution picture cards
- ► Student sheet

Can be copied back to back.

Note: The head of the shark denotes the beginning sound, the body of the shark with fin denotes the middle sound, and the tail denotes the final sound.

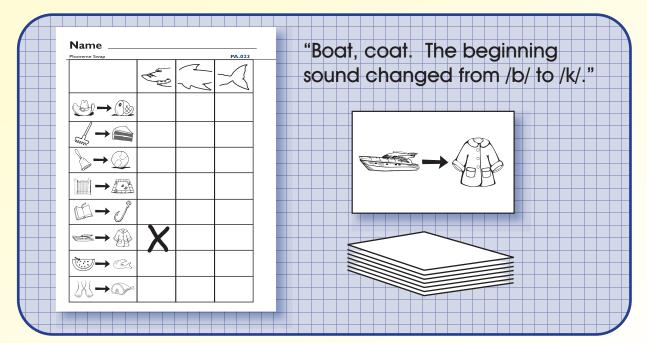
► Pencils



Activity

Students decide which phoneme has been changed by comparing two pictures.

- 1. Place the phoneme substitution picture cards face down at the center. Provide each student with both student sheets.
- 2. Taking turns, students select top card. Say the name of each picture ("boat" and "coat").
- 3. Determine what sound has been changed and say those two sounds (e.g., "/b/ to /k/").
- 4. State whether the sound change is located at the beginning, middle, or end of the word (e.g., "... the beginning sound changed from /b/ to /k/").
- 5. Place an "X" under the correct heading on their student sheets.
- 6. Continue until all cards are identified.
- 7. Teacher evaluation



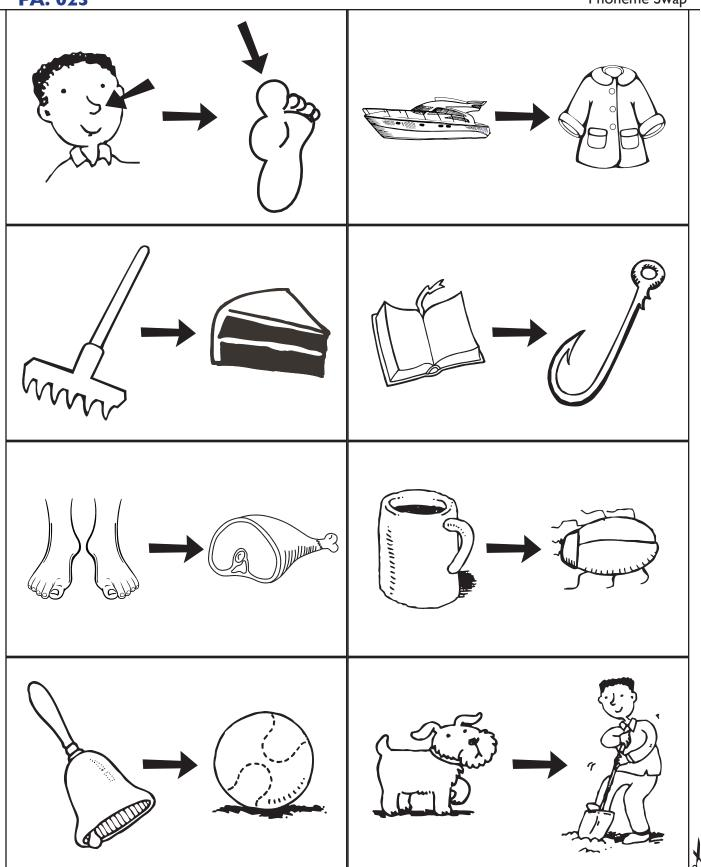


Extensions and Adaptations

Sort pictures on a pocket chart by initial, final, or medial sound changes using header picture cards from Student Center Activity PA.022: Phoneme Position Sort.

Phonological Awareness

PA. 023 Phoneme Swap

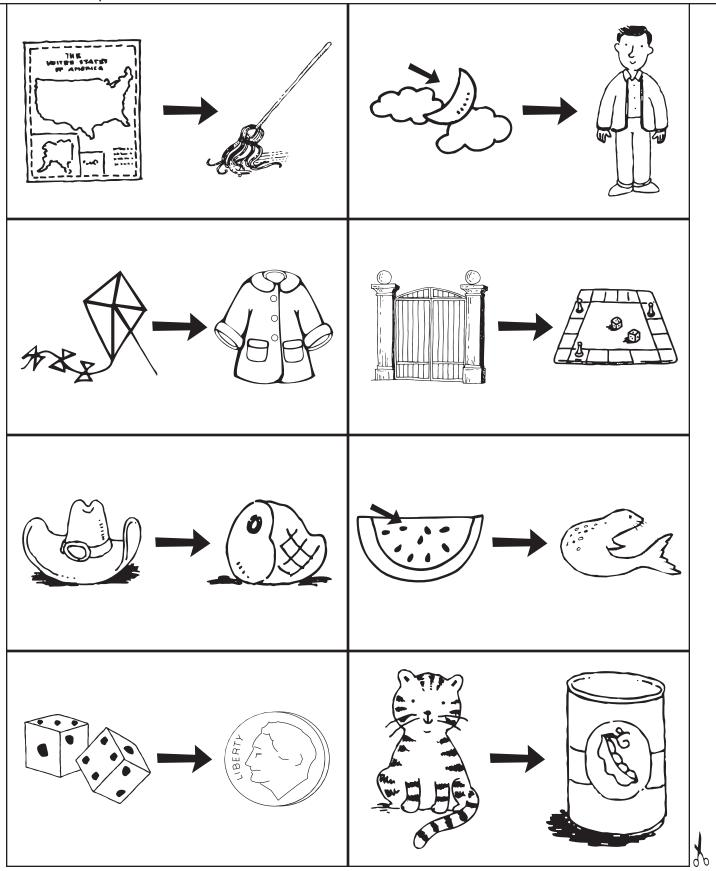


INITIAL: nose - toes, boat - coat, rake - cake, book - hook, feet - meat, mug - bug MEDIAL: bell - ball, dog - dig

Phonological Awareness

Phoneme Swap

PA. 023



map - mop, moon - man, kite - coat FINAL: gate - game, hat - ham, seed - seal, dice - dime, cat - can

Name

PA. 023	 	Phoneme Swap
	X X	
→		



Phoneme Swap

PA. 023

Phoneme Swap		PA. 023
	N Y	