

Comprehension

C. 031

Monitoring for Understanding

Sum Summary!



Objective

The student will summarize text.



Materials

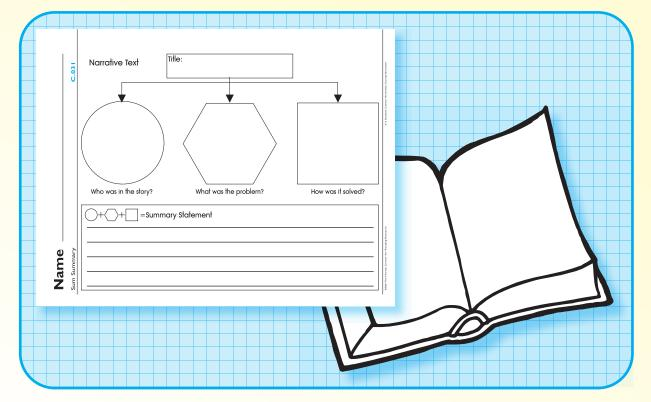
- ► Expository or narrative text Choose text within students' instructional-independent reading level range.
- ► Summary student sheets Sheets are labeled for expository and narrative text. Select sheet corresponding to the selected text.
- ▶ Pencil



Activity

Students will summarize text using a graphic organizer.

- 1. Place text at the center. Provide the student with a student sheet.
- 2. Student reads text.
- 3. Reads questions on student sheet and writes answers in designated shape.
- 4. Uses recorded information to help write a complete summary statement.
- 5. Teacher evaluation



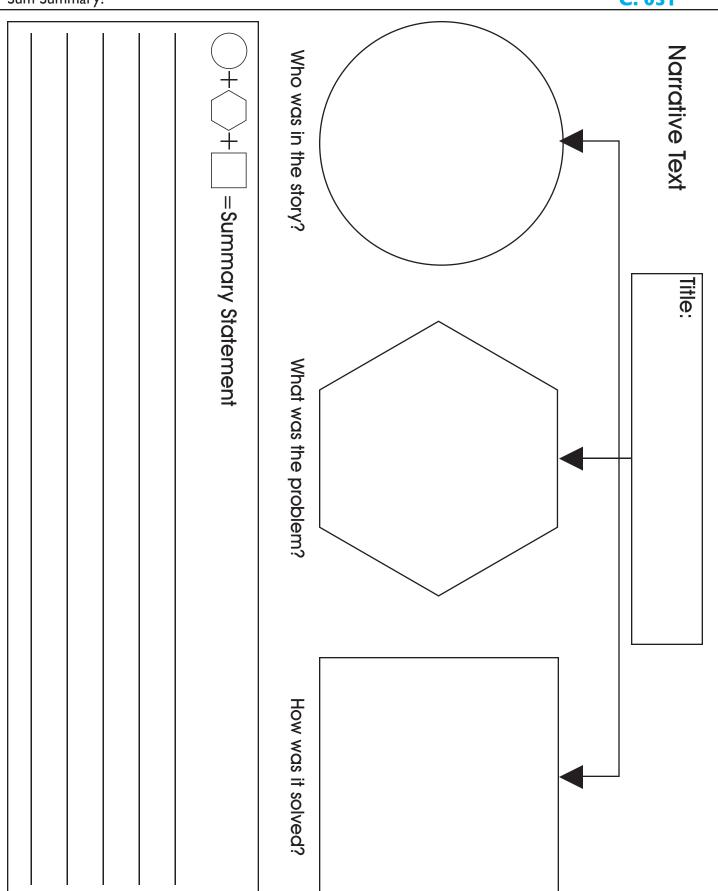


Extensions and Adaptations

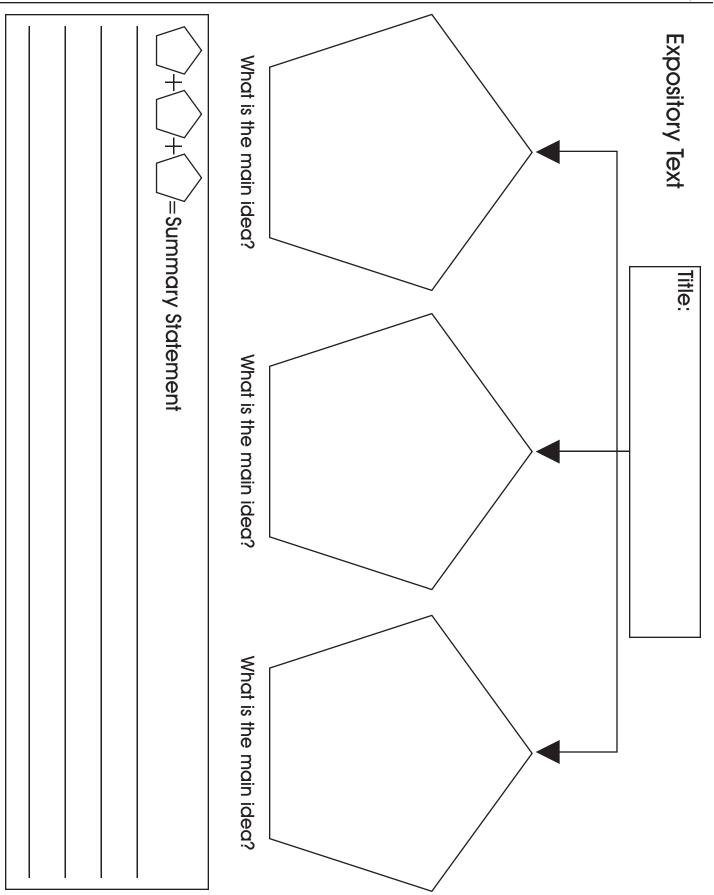
- ▶ Use laminated cards to write answers and summary.
- ▶ Practice writing summaries with 20 words or less and then ten words or less. Note: This sheet can be laminated for multiple use.



Sum Summary! C. 031



C. 03 | Sum Summary!



Comprehension

Sum Summary! C. 031 Who was in the story? What was the problem? Narrative Text Narrative Text =Summary How was it solved? Narrative Text Narrative Text

Comprehension

C. 03 | Sum Summary!

Details and Main Idea	Details and Main Idea
Expository Text	Expository Text
Details and Main Idea	+ + + = Summary
Expository Text	Expository Text

Name

Sum Summary	!						C. 031
			16	=	6	_	
		Rewrite	17	12	7	2	Sum
		Rewrite Summary (20 words	18	13	œ	ω	Summary (20 words or less)
		rds or less)	19	14	9	4	or less)
			20	15	10	Сī	